# 800HPND

# HYDRAULIC POWER UNIT

- » Powers submersible pumps & other hydraulic equipment
- Units can be positioned in remote locations without the need for electricity
- » HPU operate efficiently at a wide range of conditions, and distances of 150' or greater away from pump-head
- Ability to throttle engine delivers wide variety of hydraulic flow and pressure



### HYDRAULIC PUMP

TYPE: Rotary Vane

RATED CAPACITY: 50 GPM @1200 rpm, 100 psi CASING: Class 30 cast iron

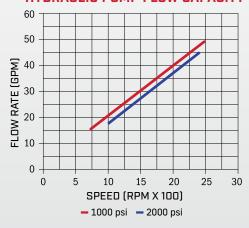
## **HYDRAULIC OIL SYSTEM**

CONSTRUCTION: Carbon steel

OIL CAPACITY: 53 gals. BIODEGRADABLE OIL

Petro Canada Environ AW46

#### HYDRAULIC PUMP FLOW CAPACITY



### STANDARD FITTINGS

HIGH PRESSURE: 1-1/4" Wing-style

Male Quick Disconnect

LOW PRESSURE: 1-1/2" Wing-style

Male Quick Disconnect All hoses rated for 3000 psi.

# STANDARD EQUIPMENT

- Integral fuel tank
- Battery box
- Center point lifting bail
- » Hydraulic pressure relief valve
- Needle valve & Pressure gauge
- > Hydraulic oil reservoir

### **AVAILABLE OPTIONS**

- Optional DOT Trailer
- Engines available per request (Perkins, Deutz, Caterpillar)
- Custom fabrications available

### **ENGINE SPECS**

MAKE: John Deere

**MODEL:** 6068HFC08

6-Cylinder, 4-Cycle liquid-cooled,

Turbo-charged diesel

DISPLACEMENT: 415 cu in.

**ELECTRIC:** 12V DC

AIR CLEANER: Dry type reusable

LUBRICATION

Constant pressure, Full flow

SAFETY SHUTDOWNS

High head temp, Low oil pressure

**PERFORMANCE** 

Rated Power-hp (kW) 156 (116.3)

Rated Speed- rpm 2400

#### **HPU DIMENSIONS**

WEIGHT: 3,900 lbs. WIDTH: 44" LENGTH: 117" HEIGHT: 76"

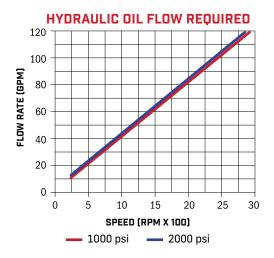


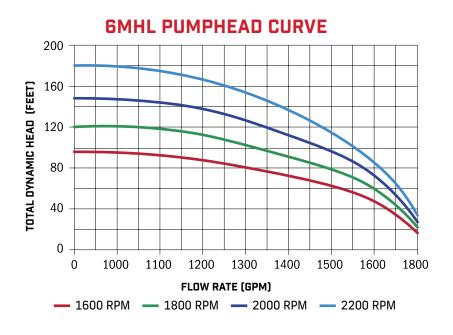
GRIFFINDEWATERING.COM 1-800-431-1510

# 6MHL

IMPELLER: MATERIAL

**DISCHARGE: 6"** 





# **12T**

IMPELLER: TRASH DISCHARGE: 12"

