## **825HPND**

### HYDRAULIC POWER UNIT

- Powers submersible pumps & other hydraulic equipment
- Units can be positioned in remote locations without the need for electricity
- » HPU operate efficiently at a wide range of conditions, and distances of 150' or greater away from pump-head
- Ability to throttle engine delivers wide variety of hydraulic flow and pressure



#### **HYDRAULIC PUMP**

TYPE: Rotary Vane

RATED CAPACITY: 60 GPM @1200 rpm, 100 psi CASING: Class 30 cast iron

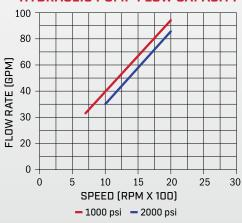
#### **HYDRAULIC OIL SYSTEM**

**CONSTRUCTION:** Carbon steel **OIL CAPACITY:** 53 gals.

Petro Canada Environ AW46

**BIODEGRADABLE OIL** 

#### **HYDRAULIC PUMP FLOW CAPACITY**



#### STANDARD FITTINGS

HIGH PRESSURE: 1-1/4" Wing-style Male Quick Disconnect

LOW PRESSURE: 1-1/2" Wing-style Male Quick Disconnect

All hoses rated for 3000 psi.

#### STANDARD EQUIPMENT

- Integral fuel tank
- Battery box
- Center point lifting bail
- Hydraulic pressure relief valve
- Needle valve & Pressure gauge
- > Hydraulic oil reservoir

#### **AVAILABLE OPTIONS**

- Optional DOT Trailer
- Engines available per request (Perkins, Deutz, Caterpillar)
- Custom fabrications available

#### **ENGINE SPECS**

MAKE: John Deere MODEL: 6068HFC08

6-Cylinder, 4-Cycle liquid-cooled,

Turbo-charged diesel

DISPLACEMENT: 275 cu in.

ELECTRIC: 12V DC

AIR CLEANER: Dry type reusable

LUBRICATION

Constant pressure, Full flow

SAFETY SHUTDOWNS

High head temp, Low oil pressure

PERFORMANCE

Rated Power-hp (kW) 156 (116.3)

Rated Speed- rpm 2400

#### **HPU DIMENSIONS**

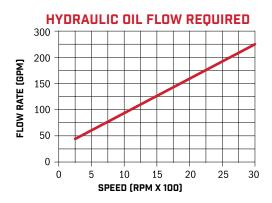
WEIGHT: 3,900 lbs. WIDTH: 44" LENGTH: 117" HEIGHT: 76"

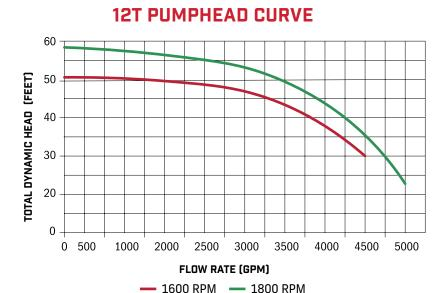


GRIFFINDEWATERING.COM 1-800-431-1510

# **12T**

IMPELLER: TRASH DISCHARGE: 12"

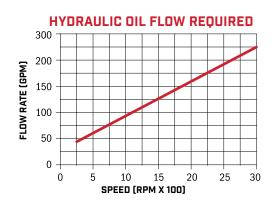




## **24AX**

IMPELLER: AXIAL FLOW

**DISCHARGE: 24"** 



### **24AX PUMPHEAD CURVE**

